

SENSYLINK Microelectronics

(CT1820)

Single-Wire Digital Temperature Sensor

CT1820 is a Digital Temperature Sensor with \pm 0.5°C Accuracy Compatible with 1-wire Interface. It is ideally used in HVAC, Thermal management and Smart Farm etc.



Description

CT1820 is a digital temperature sensor with \pm 0.5°C accuracy. Temperature data can be read out directly via Single-Wire interface (compatible with 1wire bus in protocol) by MCU.

It includes a high precision band-gap circuit, a 12bit analog to digital converter that can offer 0.0625°C resolution, a calibration unit with non-volatile memory, 8-bit CRC generator and a digital interface block.

The chip is specially calibrated for $\pm 0.5 \,^{\circ}C(Max.)$ accuracy over -10°C to 85°C range in factory before shipment to customers.

Each chip has a unique 64-bit ROM ID, which allows multiple devices to connect the same Single-Wire bus. MCU can distinguish and access each device individually by different ROM ID.

It has programmable temperature Alarm function for upper and lower trigger temperature.

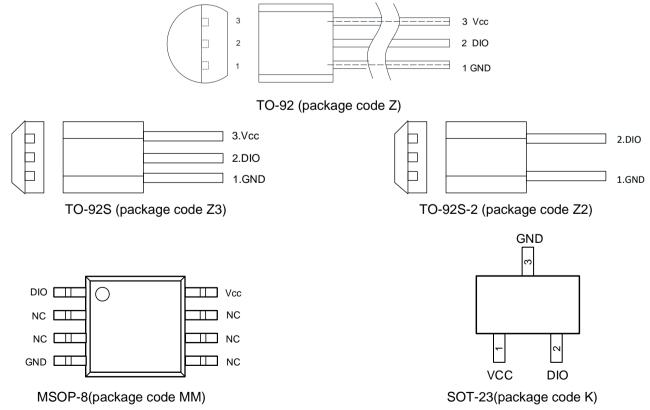
Available Package: TO-92, TO-92S, TO-92S-2, MSOP-8, SOT-23 package.

Features

- Operation Voltage: 2.5V to 5.5V
- Average Quiescent Current: 36uA during Temperature conversion:
- Standby Current: 0.1uA (Tvp.), 1.0uA (Max.)
- Temperature Conversion time: 30ms at 12-bit resolution
- Temperature Accuracy without calibration: \pm 0.5°C(Max.) from -10°C to 85°C \pm 1.0°C(Max.) from -10°C to 100°C ±2.0°C(Max.) from -55°C to 125°C
- 12 bit ADC for 0.0625°C resolution
- Compatible with 1-wire interface
- Programmable Upper/Lower trigger Temperature
- Compatible with DS18B20 and performance improved.
- Temperature Range: -55°C to 125°C

Applications

- Smart HVAC System
- Thermal Management
- Smart Farm

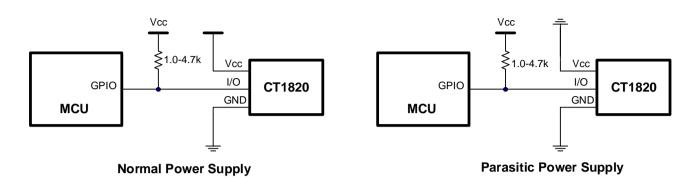


PIN Configurations (Top View)

Aug. 2022 Rev. 1.3



Typical Application





Pin Description

		PIN No			PIN Name	Description		
TO-92	TO-92S	TO-92S-2	MSOP-8	SOT-23	PIN Name	Description		
1	1	1	4	3	GND	Ground pin.		
2	2	2	1	2	DIO	Digital interface data input and output pin, Generally it is ok to connect a pull-up resistor (between 1.0k and 3.0k) to Vcc in single sensor and normal power supply applications. In long distance cable communication, with multi sensors and parasitic power supply application, it is better to use strong pull-up design, like using an individual MOSFET instead of pull-up resistor.		
3	3		8	1	Vcc	Power supply input pin.In normal power supply mode, connect a 100nF to 1.0uF ceramic cap to ground. In parasitic power supply mode, connect to ground.		
			2,3,5,6,7		NC	Not connected		

Function Block



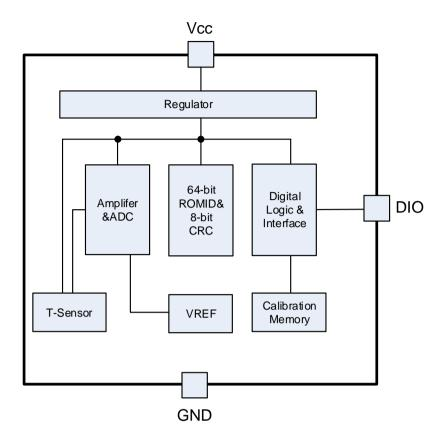
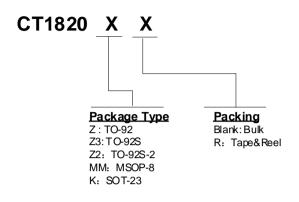


Figure 2. CT1820 function block



Ordering Information



Order PN	Accuracy	Green ¹	Package	Marking ID ²	Packing	MPQ	Operation Temperature
CT1820Z	±0.5°C	Halogen free	TO-92	1820 YWWAXX	Bulk	1,000	-55°C~+125°C
CT1820Z3	±0.5°C	Halogen free	TO-92S	1820 YWWAXX	Bulk	1,000	-55ºC~+125ºC
CT1820Z2	±0.5°C	Halogen free	TO-92S-2	1820 YWWAXX	Bulk	1,000	-55°C~+125°C
CT1820MMR	±0.5°C	Halogen free	MSOP-8	1820 YWWAXX	Tape&Reel	3,000	-55°C~+125°C
CT1820KR	±0.5°C	Halogen free	SOT-23	ARWW	Tape&Reel	3,000	-55°C~+125°C

Notes

1. Based on ROHS Y2012 spec, Halogen free covers lead free. So most package types Sensylink offers only states halogen free, instead of lead free.

2. Marking ID includes 2 rows of characters. In general, the 1st row of characters is part number, and the 2nd row of characters are date code plus production information and trace code.





SENSYLINK Microelectronics Inc.

www.sensylink.com

IMPORTANT NOTICE

SENSYLINK Microelectronics Inc. reserves the right to make modifications, enhancements, improvements, corrections or other changes without further notice to this document and any product described herein or to discontinue any product or service. Customers should obtain the latest relevant information before placing orders and should verify the latest and complete information. SENSYLINK Microelectronics does not assume any responsibility for use of any product, nor does SENSYLINK Microelectronics any liability arising out of the application or use of this document or any product or circuit described herein. SENSYLINK Microelectronics assumes no liability for applications assistance or the design of Customers' products. Customers are responsible for their products and applications using SENSYLINK Microelectronics components. SENSYLINK Microelectronics does not convey any license under its patent or trademark rights nor the other rights.

SENSYLINK Microelectronics Inc. © 2015 - 2023.